Filed by Exelon Corporation Reg. No. 333-155278 Pursuant to Rule 425 under the Securities Act of 1933, as amended

Subject Company: NRG Energy, Inc.

On February 10, 2009, Exelon began using the following slides in discussions with investors:



Investor Meetings February 2009



Important Information

This presentation relates to the offer (the "Offer") by Exelon Corporation ("Exelon") through its direct wholly-owned subsidiary, Exelon Xchange Corporation ("Xchange"), to exchange each issued and outstanding share of common stock (the "NRG shares") of NRG Energy, Inc. ("NRG") for 0.485 of a share of Exelon common stock. This presentation is for informational purposes only and does not constitute an offer to exchange, or a solicitation of an offer to exchange, NRG shares, nor is it a substitute for the Tender Offer Statement on Schedule TO or the Prospectus/Offer to Exchange included in the Registration Statement on Form S-4 (Reg. No. 333-155278) (including the Letter of Transmittal and related documents and as amended from time to time, the "Exchange Offer Documents") previously filed by Exelon and Xchange with the Securities and Exchange Commission (the "SEC"). The Offer is made only through the Exchange Offer Documents. Investors and security holders are urged to read these documents and other relevant materials as they become available, because they will contain important information.

Exelon expects to file a proxy statement on Schedule 14A and other relevant documents with the SEC in connection with the solicitation of proxies (the "NRG Meeting Proxy Statement") for the 2009 annual meeting of NRG stockholders (the "NRG Meeting"). Exelon will also file a proxy statement on Schedule 14A and other relevant documents with the SEC in connection with its solicitation of proxies for a meeting of Exelon shareholders (the "Exelon Meeting") to be called in order to approve the issuance of shares of Exelon common stock pursuant to the Offer (the "Exelon Meeting Proxy Statement"). Investors and security holders are urged to read the NRG Meeting Proxy Statement and the Exelon Meeting Proxy Statement and other relevant materials as they become available, because they will contain important information.

Investors and security holders can obtain copies of the materials described above (and all other related documents filed with the SEC) at no charge on the SEC's website: www.sec.gov. Copies can also be obtained at no charge by directing a request for such materials to Innisfree M&A Incorporated, 501 Madison Avenue, 20th Floor, New York, New York 10022, toll free at 1-877-750-9501. Investors and security holders may also read and copy any reports, statements and other information filed by Exelon, Xchange or NRG with the SEC, at the SEC public reference room at 100 F Street, N.E., Washington, D.C. 20549. Please call the SEC at 1-800-SEC-0330 or visit the SEC's website for further information on its public reference room.

Exelon, Xchange and the individuals to be nominated by Exelon for election to NRG's Board of Directors will be participants in the solicitation of proxies from NRG stockholders for the NRG Meeting or any adjournment or postponement thereof. Exelon and Xchange will be participants in the solicitation of proxies from Exelon shareholders for the Exelon Meeting or any adjournment or postponement thereof. In addition, certain directors and executive officers of Exelon and Xchange may solicit proxies for the Exelon Meeting and the NRG Meeting. Information about Exelon and Exelon's directors and executive officers is available in Exelon's proxy statement, dated March 20, 2008, filed with the SEC in connection with Exelon's 2008 annual meeting of shareholders. Information about Xchange and Xchange's directors and executive officers is available in Schedule II to the Prospectus/Offer to Exchange. Information about any other participants will be included in the NRG Meeting Proxy Statement or the Exelon Meeting Proxy Statement. as applicable.



Forward-Looking Statements

This presentation includes forward-looking statements. These forward-looking statements include. for example, statements regarding benefits of the proposed merger, integration plans and expected synergies. There are a number of risks and uncertainties that could cause actual results to differ materially from the forward-looking statements made herein. The factors that could cause actual results to differ materially from these forward-looking statements include Exelon's ability to achieve the synergies contemplated by the proposed transaction, Exelon's ability to promptly and effectively integrate the businesses of NRG and Exelon, and the timing to consummate the proposed transaction and obtain required regulatory approvals as well as those discussed in (1) Exelon's 2008 Annual Report on Form 10-K in (a) ITEM 1A. Risk Factors, (b) ITEM 7. Management's Discussion and Analysis of Financial Condition and Results of Operations and (c) ITEM 8. Financial Statements and Supplementary Data: Note 18; (2) Exelon's preliminary prospectus/offer to exchange that is contained in the Registration Statement on Form S-4 (Reg. No. 333-155278) that Exelon has filed with the SEC in connection with the offer; and (3) other factors discussed in Exelon's filings with the SEC. Readers are cautioned not to place undue reliance on these forward-looking statements, which apply only as of the date of this filing. Exelon does not undertake any obligation to publicly release any revision to its forward-looking statements to reflect events or circumstances after the date of this filing, except as required by law.

Statements made in connection with the exchange offer are not subject to the safe harbor protections provided to forward-looking statements under the Private Securities Litigation Reform Act of 1995.

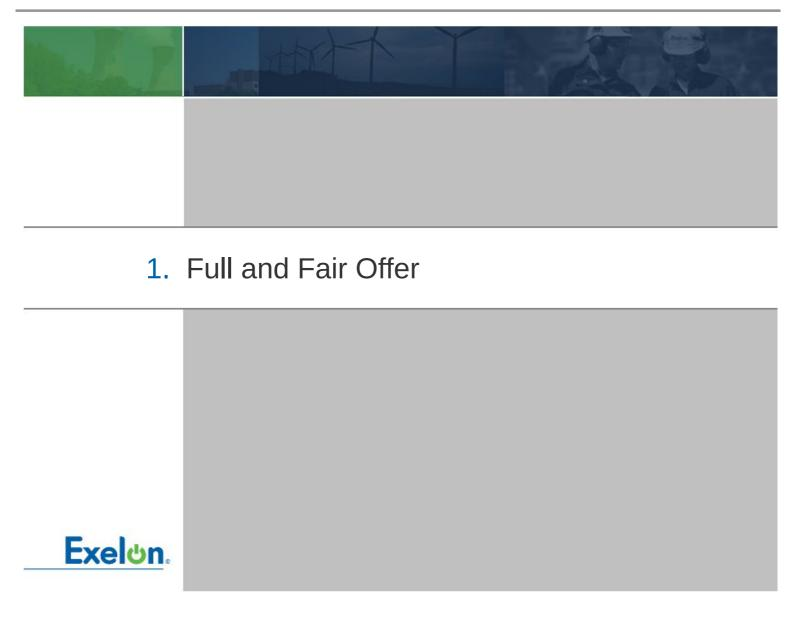
All information in this presentation concerning NRG, including its business, operations, and financial results, was obtained from public sources. While Exelon has no knowledge that any such information is inaccurate or incomplete, Exelon has not had the opportunity to verify any of that information.



Agenda for Today's Discussion

- Full and Fair Offer
- Capturing the Value of Growth Opportunities
- Committed To Execution





Full and Fair Offer

- On November 12th, Exelon launched an exchange offer for all of the outstanding shares of NRG common stock
 - Filed Form S-4 with the SEC
 - Fixed exchange ratio of 0.485 Exelon share for each NRG common share
 - Represents a 37% premium to the October 17th NRG closing price

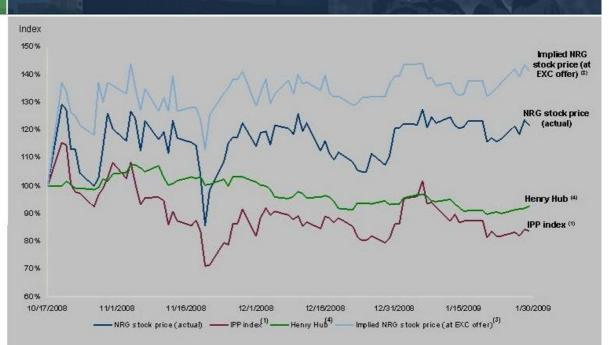


C

Value Created for NRG Shareholders

Assuming that NRG's stock price maintained its historic relationship to movement in the IPP index (1), NRG stock would have declined ~16% since October 17, 2008 in the absence of the Exelon offer (2); with those assumptions, NRG's implied stock price would have been ~\$16 at January 29, 2009, compared with its actual closing price of \$23.55.

During the same period, EXC's share price increased by ~3.4% to \$56.38.

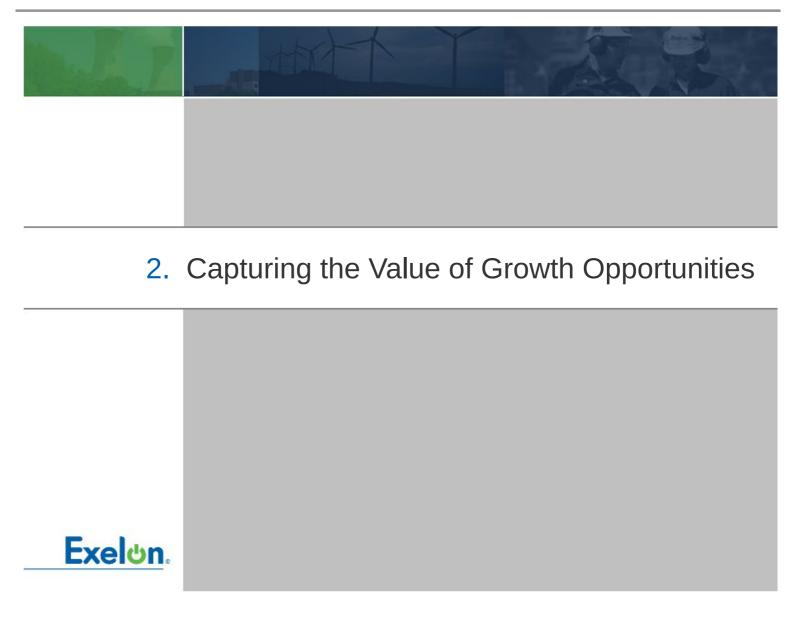


- Since the announcement of EXC offer, NRG and EXC have outperformed the IPP index (1)
- We believe NRG's stock price is being supported by EXC's offer and is not reflective
 of NRG's true stand alone value we believe NRG's "market discovery" process will
 prove difficult given current commodity and credit conditions



- IPP index includes CPN, DYN, MIR and RRI
- Based upon a ~95% correlation between NRG and the IPP Index for 12 months prior to October 17, 2008
- Calculated by multiplying the offer exchange ratio (0.485) times EXC's daily closing stock price
 - Henry Hub forward gas for calendaryear 2011

Source: FactSet. Closing prices as of January 29, 2009



Exelon Offers Lower Risk Growth Opportunities

We believe Exelon's nearterm growth drivers are more predictable and have dramatically less capital at risk than NRG's



I/B/E/S '09-'11 EBITDA 1 I/B/E/S '09-'11 EPS 1

5.5% 15.6%

3.2% 7.4%

Growth Drivers

- **Nuclear uprates**
- PA POLR roll-off
- PJM capacity markets
- Carbon upside
- STP nuclear expansion with sub-investment grade balance sheet
- Other low carbon capital expenditure programs

'Cost to Achieve Growth"

- Ordinary business operations expense
- Heavy capital expenditure investments
- Dependence on new build construction including new nuclear



Based solely on I/B/E/S estimates for Exelon and NRG as of 1/27/09, representing annual growth rates. Not necessarily representative of either company's internal forecasts. Provided for illustration only. Not intended as earnings guidance or as a forecast of expected results.

We believe the market will likely discount NRG's standalone growth prospects given:

- NRG's development model requires external solutions that as a standalone company it cannot implement on its own; and
- The potential cost to finance its development projects and the availability of capital.

The combined company, given its stronger financial position, will be better positioned to realize the value of growth opportunities than NRG stand alone



Exelon is Better Positioned to Capture the Value of Growth Opportunities



Flexibility

VS.



Balance Sheet Strength

NRG's Development Attributes (1)

- Equity selldown before construction
- Secure off-take agreements / hedges
- Non-recourse, high yield financing

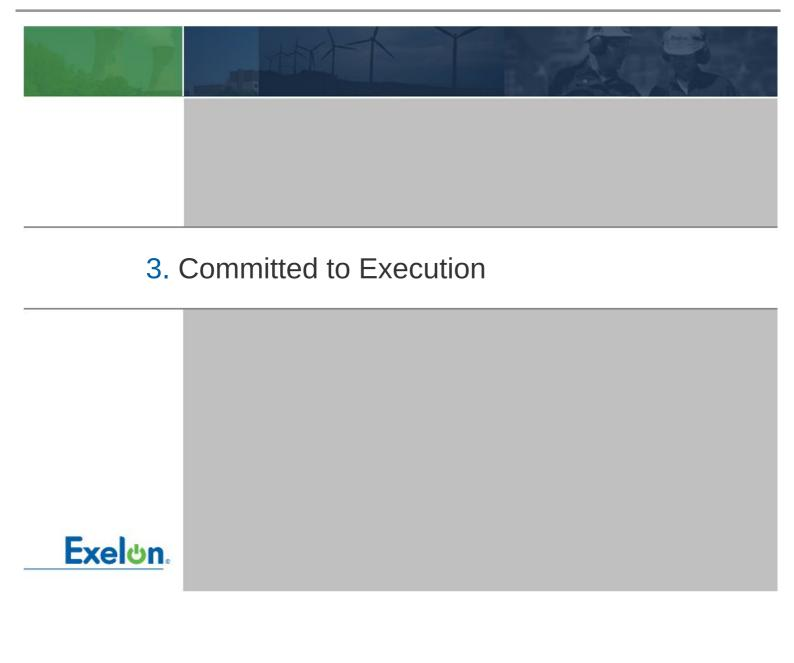
Implications

- Need to find equity partners before starting; decreases flexibility
- Sub-optimal power prices and hedges to secure financing
- Covenant inflexibilityCash sweeps to debt holders

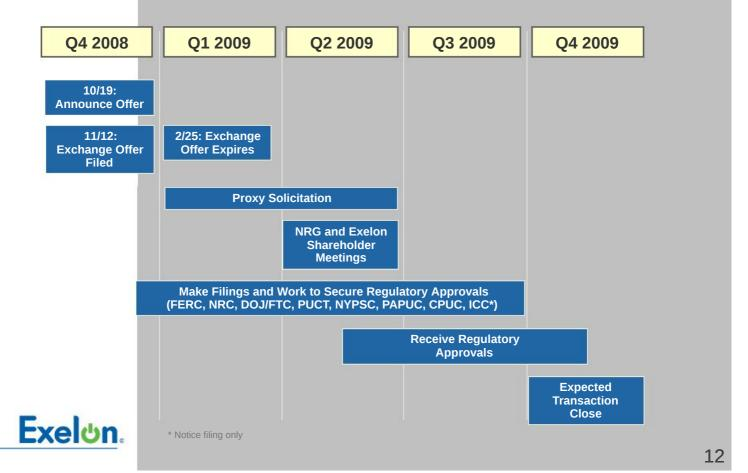
Exelon Solution

- Largest market capitalization in the sector – allowing Exelon to keep proportionately more equity
- Balance sheet flexibility to lock-in optimal off-take agreements / hedges when needed
- Has option to raise corporate or project level debt depending on value to shareholders

1. Per NRG December 1, 2008 investor presentation.



Committed to Execution



Strong Initial Exchange Offer Results

We remain committed to and are moving forward with the transaction

- As of January 6th, 45.6% of NRG shares had been tendered into the exchange offer
 - Many NRG shareholders have informed Exelon they want to see meaningful discussions sooner rather than later
 - NRG board and management continue to refuse to allow due diligence - designed to verify assumed values and identify additional value - that could lead to a negotiated transaction
- Exchange offer extended until February 25th
 - Seeking highest possible level of NRG shareholder support to facilitate a negotiated transaction between Exelon and NRG

A strong tender result on February 25 th is the best way for NRG shareholders to facilitate a transaction



Moving Forward with Proxy Solicitation

- Pursuing, and soliciting proxies for, two shareholder actions at NRG annual meeting
 - Proposed an expansion of the NRG board from 12 to 19 directors
 - Nominated nine well-qualified, independent candidates who we believe will act in the best interests of NRG and the NRG shareholders
- Encouraging NRG shareholders to support the proposed slate
 - Materials will be sent to NRG shareholders, including a proxy and instructions on how to vote for the slate of new directors
 - Vote will take place at the NRG annual shareholder meeting, likely to occur in May or June

NRG shareholders deserve independent, well-qualified NRG directors to act in their best interest



Making Progress on Regulatory Approvals

- Initial filings have been made with the following (1):
 - FERC (Docket #EC09-32-000)
 - Hart-Scott-Rodino (DOJ/FTC)
 - Request for additional information was issued by the DOJ on January 16th, extending HSR waiting period
 - NRC
 - · State regulatory commissions, including
 - Texas (Docket #36555)
 - New York (Docket #08 E 1486)
- Filings will also be made with the following:
 - Pennsylvania and California state regulatory commissions
 - Various state siting commissions
 - · Notice filing in Illinois



Regulatory hurdles are manageable

1. As of February 6, 2009

Financing Is Not an Obstacle

- Believe we can obtain committed financing for the entire ~\$8 billion of NRG debt, if needed, at the appropriate time
 - Decision to defer commitments allows us to take advantage of improving credit markets
 - Exelon's relationships with many of NRG's banks should facilitate arrangements for new credit facilities when current conflicts are eliminated
- Believe a negotiated combination can be structured in a way to reduce refinancing requirements to \$4B or less
 - We believe that the contemplated structure would not trigger the change of control provision for NRG's \$4.7B of Senior Notes, and would substantially improve credit metrics for those bondholders
 - We have asked for approval of the contemplated structure in our regulatory filings

Reflecting our confidence that we can obtain committed financing at the appropriate time, our offer is not subject to a financing condition

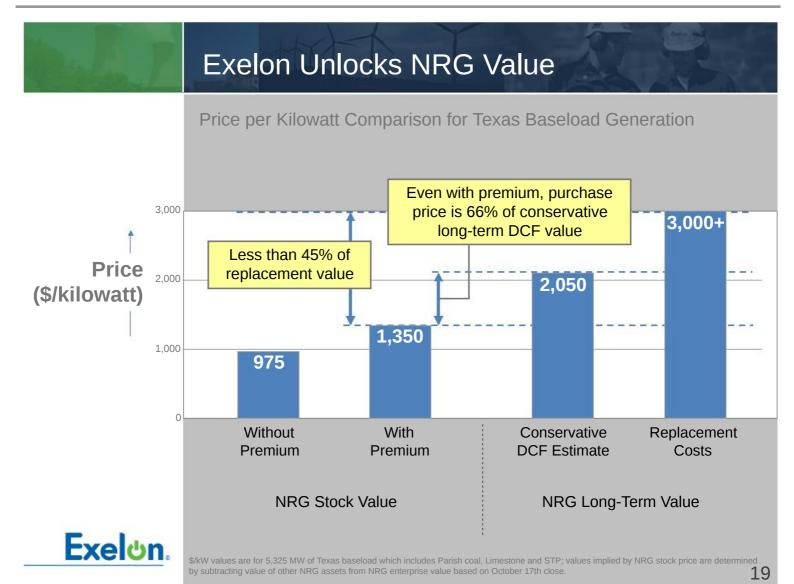


Compelling Value for NRG Shareholders

- Full and generous price upfront premium of 37%
- Tax-free opportunity to participate in the future growth of the largest and most diversified US power company, with a substantially improved credit profile and access to liquidity
 - · Requisite scope, scale and financial strength
 - · Stronger credit metrics and investment grade balance sheet
 - Best-in-class nuclear and fossil operations
 - Low-cost generator, operating in the most attractive markets
 - Exelon 2020 principles will be adapted to the combined fleet
- Potential for substantial synergies
- Manageable regulatory hurdles to close







Combination Expected to Create Substantial Synergies

(\$ in Millions)

Exelon

\$4,289 ¹ Operations & Maintenance:

NRG

Maintenance & Other Opex: \$950 General & Admin Expenses: \$309 Other COGS: \$454

Pro Forma

Combined Non-fuel Expenses: \$6,002

Estimated Annual Cost Savings: \$180 - \$300 ²

% of Combined Expenses: 3%-5% Costs to Achieve \$100

NPV of Estimated Synergies: \$1,500-\$3,000

Transaction expected to create \$1.5 - \$3 billion of value through synergies with opportunity for more



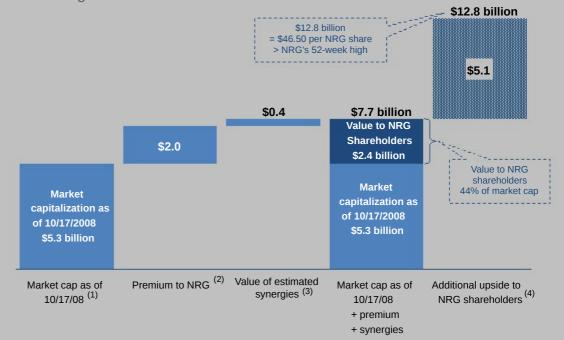
Reflects no revenue or fuel cost synergies. Excludes transaction and other costs of \$654 million and excludes increased interest expense related to refinancing of NRG debt.


- Company 10-K for 2007 and investor presentations.
 Based on a preliminary analysis of publicly available information. Subject to due diligence investigation.

NRG Shareholders Capture Value

Creates compelling value for NRG shareholders today and allows them to share in growth of Exelon stock.

Value Creation to NRG **Shareholders** (\$ billions)





- Assumes 275M diluted shares outstanding.
 Assumes an offer price of \$26.43; 37% premium to 10/17/08 close price; 275M shares outstanding.
- Value of synergies to NRG shareholders based on proportionate ownership of combined entity. Synergies estimate based on mid point of \$1.5 billion- \$3.0 billion.
- Additional upside defined as the value that is created if both companies' stocks simultaneously reach their respective 52-week high



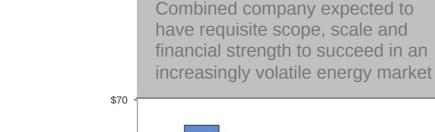
Percent Contribution of Free Cash Flow

- NRG states they contribute 30% of the free cash flow while getting 17% ownership of the pro-forma company based on offer ¹
- NRG's position is only a single year (2008) calculation
- Ignores PECO PPA roll-off in 2011 and Exelon carbon uplift
- Factoring in these two omitted pieces for 2008,
 NRG's free cash flow contribution of the pro-forma company would be 15-17% for 2008



- 1. NRG's 12/1/2008 "NRG's Path to Shareholder Value" presentation, slide 4. Implied ownership based on a 0.485x exchange ratio
- 2. PECO PPA assumes market prices as of 11/30/2008. Assumes carbon at \$10-20 per tonne. Not necessarily representative of either company's internal forecast or indicative of results for any other year.

Combination Will Result in Scope, Scale and Financial Strength



Pro Forma Quick Stats

(\$s in millions)

Combined assets¹

\$68,900

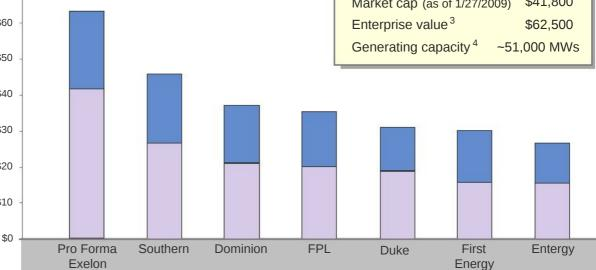
LTM EBITDA²

\$9,400

Market cap (as of 1/27/2009)

\$41,800







Enterprise

Market Cap

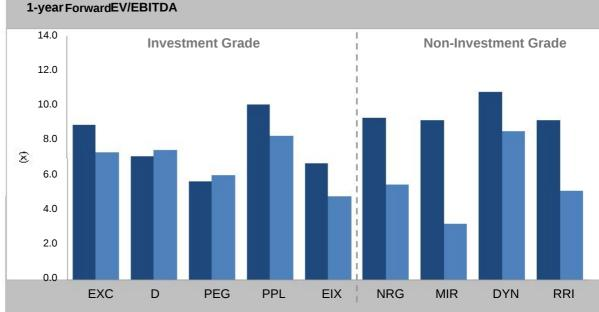
Value

- 1. Reflects total assets (under GAAP) with no adjustments. Based upon 9/30/08 Form 10-Q.
- 2. Reflects Last Twelve Months EBITDA(Earnings before Interest, IncomeTaxes, Depreciation and Amortization) as of 9/30/08 with no adjustments.

 3. Calculation of Enterprise Value = Market Capitalization(as of 1/27/09) + Total Debt (as of 9/30/08) + Preferred Securities (as of 9/30/08) + Minority Interest (as of 9/30/08) - Cash & Cash Equivalents (as of 9/30/08). Debt, Preferred Securities, Minority Interest and Cash & Cash Equivalents based
- 4. Includes owned and contracted capacity after giving effect to planned divestitures after regulatory approvals.

Credit Ratings Are a Valuation Differentiator

Investment grade credit ratings provide access to capital markets for growth capital and minimize collateral requirements which maximizes liquidity and contributes to superior valuations in difficult markets



10/17/2007 10/17/2008

Multiples of non-investment grade peers have fallen approximately 40%, whereas multiples of EXC and its investment grade peers have fallen less than 15%

Average Multiples (x)	2007	2008
Investment Grade	7.7	6.8
Non-Investment Grade	9.6	5.6



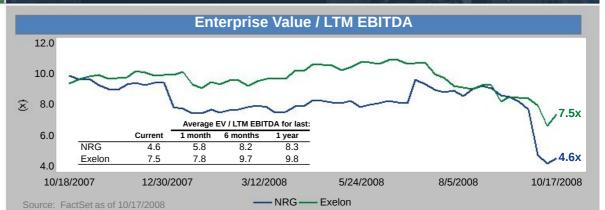
ource: Bloomberg,FactSet as of 10/17/2008

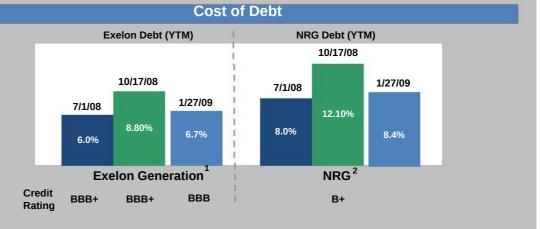
Stable, Predictable Cash Flow Is Awarded Premium Valuation

Exelon's strong, diversified cash flow streams have provided for a more stable valuation during periods of depressed commodity valuations and/or market turbulence.

We believe the market will likely discount NRG's standalone growth prospects given the potential cost to finance its development projects.







Yield to maturity of weighted average of Exelon Generation outstanding publicly traded debt
 Yield to maturity of weighted average of NRG outstanding publicly traded debt
 Source: Per NRG December 1, 2008 investor presentations, Company filings, Bloomberg

World Class Nuclear & Fossil Operations

Combined Company:

- Largest U.S. power company in terms of generating capacity: ~51,000 MW fleet (18,000 MW nuclear)
- Best-in-class nuclear and fossil operations
- Second lowest carbon emitting intensity in the industry
- Geographic and fuel diversification with an improved dispatch profile

NRG:

High performing nuclear plant

- Top quartile capacity factor: 94.9%
- Large, well-maintained, relatively young units

Fossil fleet

- Half of >500 MW coal units are top quartile capacity factor
- 90% of coal fleet lower-cost PRB and lignite

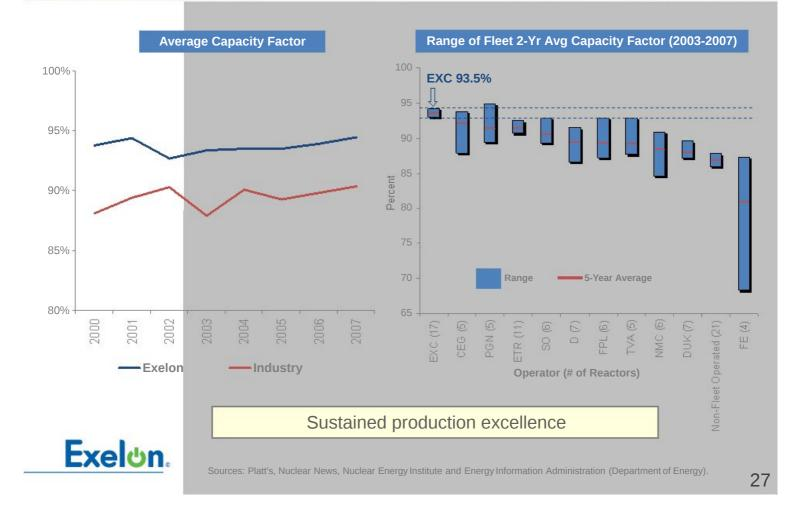
Exelon:

Premier U.S. nuclear fleet

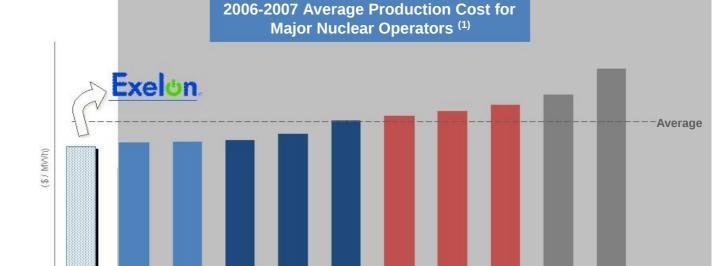
- Best fleet capacity factor: ~ 94%
- Lowest fleet production costs: ~ \$15 / MWh
- Shortest fleet average refueling outage duration:
 24 days
- Strong reputation for performance and safety



EXC: World-Class Nuclear Fleet Operator



EXC: Lowest Cost Nuclear Fleet Operator





1st Quartile

Among major nuclear plant fleet operators, Exelon is consistently the lowest-cost producer of electricity in the nation

Quartile

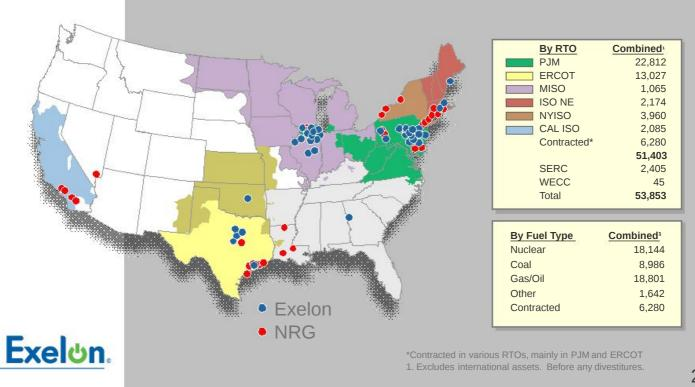
Quartile

1. Source: 2007 Electric Utility Cost Group (EUCG) survey. Includes Fuel Cost plus Direct O&M divided by net generation.

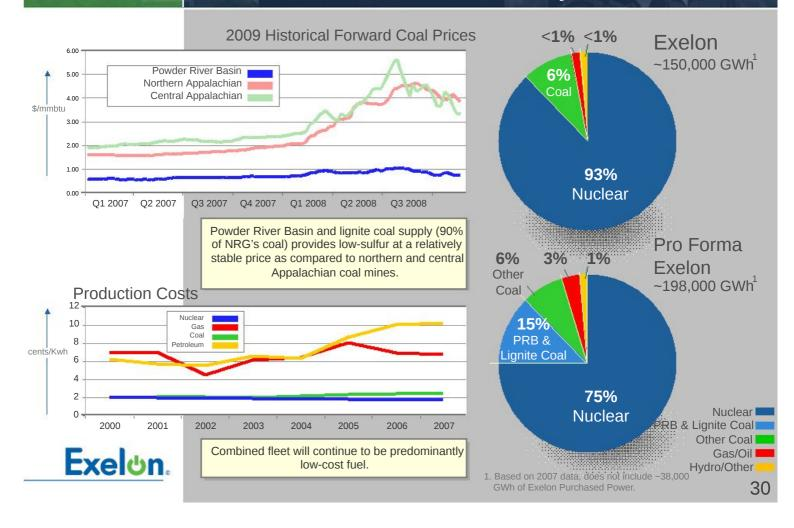
4th Quartile

Operating in Most Attractive Markets

- Geographically complementary generation asset base
- · Predominantly located in competitive markets
- Strong presence in PJM (Mid-Atlantic and Midwest) and ERCOT

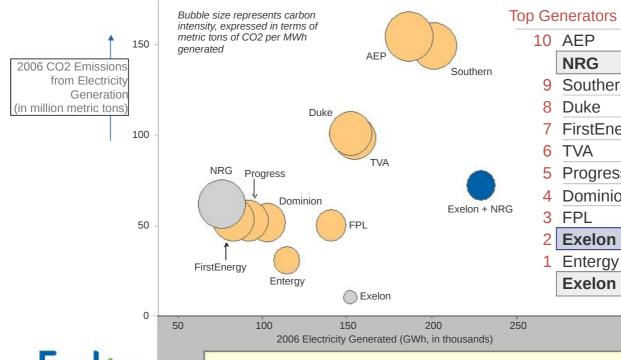


Combined Entity Will Continue to Benefit from Low Cost, Low Volatility Fuel Sources



Largest Fleet, 2nd Lowest Carbon Intensity

CO2 Emissions of Largest US Electricity Generators



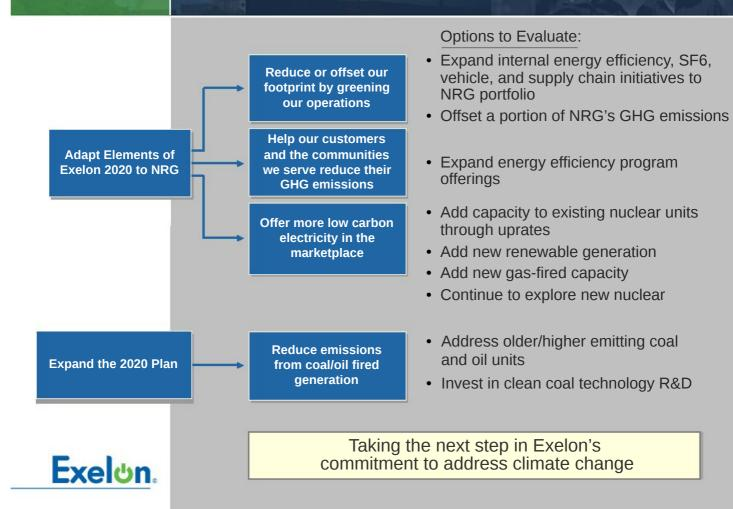
p Generators by CO2 intensi			
10	AEP	0.83	
	NRG	0.80	
9	Southern	0.74	
8	Duke	0.66	
7	FirstEnergy	0.64	
6	TVA	0.64	
5	Progress	0.57	
4	Dominion	0.50	
3	FPL	0.35	
2	Exelon + NRG	0.31	
1	Entergy	0.26	
	Exelon	0.07	

Exelon.

Exelon 2020 principles will be adapted to the combined fleet

Source: EIA and EPA data as compiled by NRDC

Exelon 2020 and NRG



Clear Value under Multiple Scenarios

We look at fundamental value creation under a wide range of future commodity price scenarios and our analysis suggests \$1-3 billion of value, possibly more.







Gas price is long-term price in 2008 \$/MMBtu;coal price is long-term price in 2008 \$/ton for PRB8800excluding transportation; new build cost is long-term combined cycle cost in PJM in 2008 overnight \$/kW; carbon year is year inwhich national cap and tradestarts; carbon price is in 2012 \$/tonne assuming 7% escalation; moderate recession assumes conditions consistent with current forward prices; and severe recession assumes five years of no load growth.

Exelon More Than Meets the "Five Imperatives" Outlined by NRG on May 28, 2008

Exelon Combination More

	NRG's Stated Imperatives	than Meets These Imperatives	
1.	MUST accumulate generation at competitive cost	Deal expected to provide NRG stakeholders with significant value and upside and a share of the largest unregulated generation fleet in the United States.	
2.	MUST be geographically diversified in multiple markets	NRG stakeholders become part of the most diversified and competitive generation portfolio operating in 12 different states and 6 different regional transmission organizations.	
3.	MUST develop and expand our route to market through contracting with retail load providers, trading, direct sales, etc	Exelon's breadth of operations and depth of service allows significant access to customers, retail providers, and other sales channels.	
4.	MUST have sophisticated ability to trade, procure, hedge, and originate for electricity and input fuels	Exelon provides NRG stakeholders with broad trading expertise and sound power marketing and risk management practices. Exelon's significant experience in markets with locational prices is particularly relevant since ERCOT is moving to a PJM-type structure.	
5.	MUST develop depth and breadth in key markets, particularly across fuel types, transmission constraints and merit order	This transaction accomplishes in one step what several transactions might have accomplished for NRG in these regards. Given the current difficulty in accessing capital markets, it is unclear whether NRG would have the ability to meet this objective without Exelon.	

